









**Activity Book** 

#### Evaluation and Adaptation Committee

Prof. Fawwaz Mohammad Al-Abed Al-Haq (Head) Dr. Manal Fahed Aburumman (Coordinator)

Prof. Sabri Shehadeh AlShboul

Dr. Zeina Mohammad AlKaraki

Dr. Adnan Ahmad Al-Omari

#### **Publisher: The National Center for Curriculum Development**

The National Center for Curriculum Development is pleased to have your feedback and comments on this book through the following contact details:



06-5376262 / 237



06-5376266



P.O.Box: 2088 Amman 11941



@nccdjor



feedback@nccd.gov.jo



www.nccd.gov.jo

The Ministry of Education has decided to adopt this book for Jordanian schools in accordance with the approval of the Higher Council of the National Curriculum Center in its meeting No. 3/2025 on 27/3/2025 and the approval of the Board of Education decision No. 31/2025 in its meeting No. 1/2025 on 30/4/2025 for the 2025/2026 academic year.

© Pearson Education Limited and York Press Ltd. 2025

ISBN: 978-9923-41-927-4

The Hashemite Kingdom of Jordan
Deposit number by the National Library Department
(2025/3/1671)

#### Primary indexing data for the book

**Book title** Jordan Team Together, Grade 2: Activity Book, Semester 1 **Prepared by / staff** Jordan National Center for Curriculum Development

**Publication data** Amman: National Center for Curriculum Development, 2025

**Classification number** 375.001

**Descriptors** /Curriculum Development//Courses//Levels of Education/

**Edition data** First edition

The author bears full legal responsibility for the content of their work, and this work does not express the opinion of the National Library Department.

The right of Jill Leighton to be identified as author of this Work has been asserted by them in accordance with the Royal Legislative Decree, 12 April 1/1996, which approves the consolidated text of the Law of Intellectual Property Rights.

The publishers would like to thank Lesley Koustaff and Susannah Reed for their contribution.

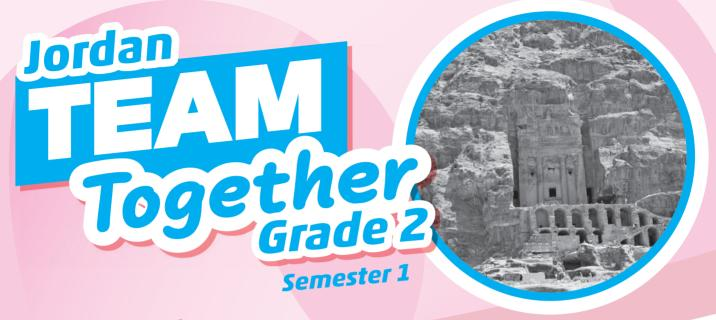
All rights reserved; no part of this publication may be reproduced, stored in a retrieval system, or transmitted in any form or by any means, electronic, mechanical, photocopying, recording, or otherwise without the prior written permission of the Publishers.

1446 هـ / 2025 م :(First edition (trial









**Activity Book** 

#### **Contents**


Welcome Hello! 2	Festivals
1 Look at my toys! 6	Independence Day in Jordan 40
<b>2</b> Where's my pen? 14	Earth Day 42
<b>3</b> Move your body!	Kite Festival Day 44
<b>4</b> Meet my family 30	Picture dictionary 46
Atomic's Learning Club	
Language booster 1	







#### 1 Look and trace.




## Vocabulary and Grammar



2 🦚 Listen and number.

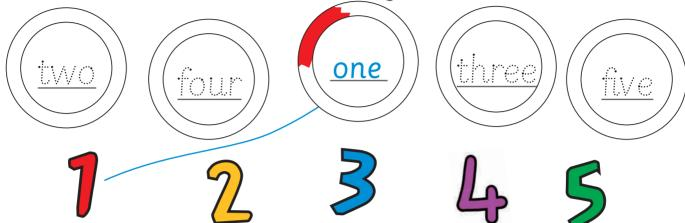




3 Viewing and presenting the Write, draw and colour. Share.

	Tom seven six	
Hello! I'	m <u>Tom</u> . What's your name?	
	My name's	
Hi,	I'm seven. How old are you?	
Tom	l'm	7

Trace and match. Colour and say.

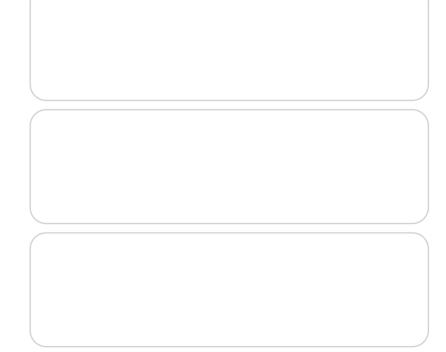


- Read, trace and draw.
  - 1 How many balloons?

    Six balloons.



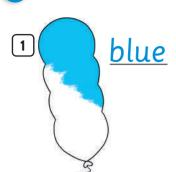
- 2 How many balloons? Seven balloons.
- 3 How many balloons? Eight balloons.
- **4** How many balloons? Nine balloons.
- **5** How many balloons?






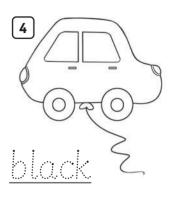


Trace and colour.





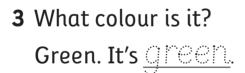


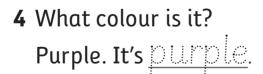


#### Read and trace.

1 What colour is it?
Blue. It's <u>blue</u>






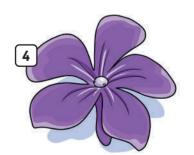


**5** What colour is it? Red. It's <u>red</u>.












## Look at my toys!

- 🕦 7 Look at Pupil's Book page 8. Read and circle.
  - 1 How many balloons can you see? six seven
  - 2 What colour is the teddy? blue brown
  - 3 What colour is the car? orange yellow
- 2 Look, trace and match.




- 1 robot
- 2 puzzle
- 3 dinosaur
- 4 <u>doll</u>
- 5 teddy
- 6 <u>yoyo</u>
- 7 <u>building set</u>
- 8 plane
- 9 <u>car</u>
- 10 <u>action figure</u>







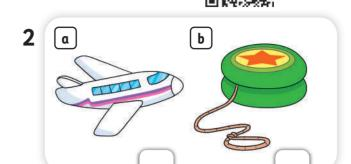




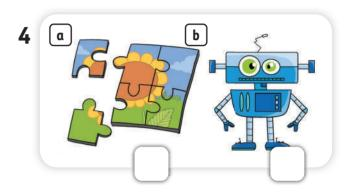


#### Listen and tick ().







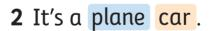


#### 4 Read and circle.





1 It's a robot dinosaur.

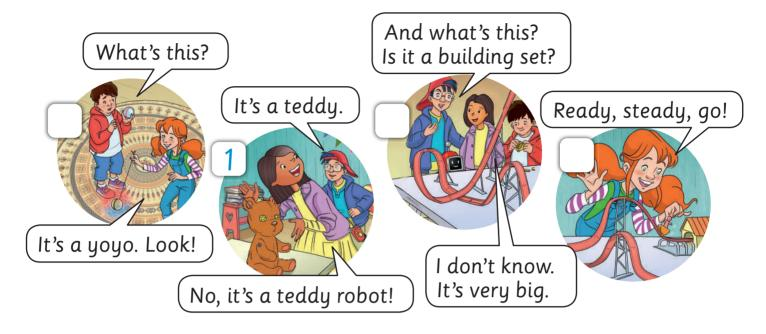






3 It's a building set puzzle. 4 It's a doll teddy.

1 Afteryouread Remember the story. Read and number.



2 Values Look and tick (~).




3 \( \psi \) Look and colour.





#### 1 Find and colour. Then trace and match.



Read and circle.









1 Is it a ball?

Yes, it is.
No, it isn't.

2 Is it a kite?

Yes, it is.

No, it isn't.

**3** Is it a swing?

Yes, it is.

No, it isn't.

4 Is it a slide?

Yes, it is.

No, it isn't.

1

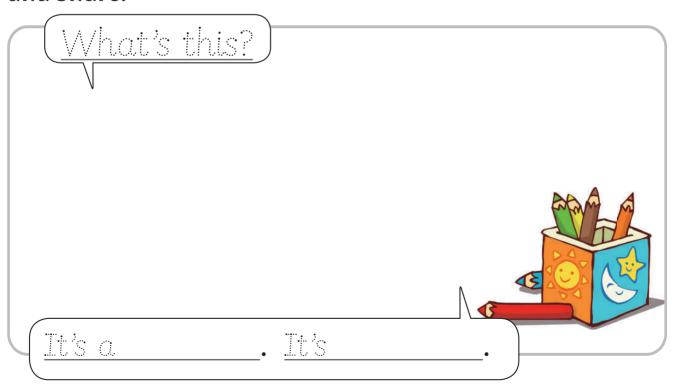
2

3

1 Look, read and write. Then circle.

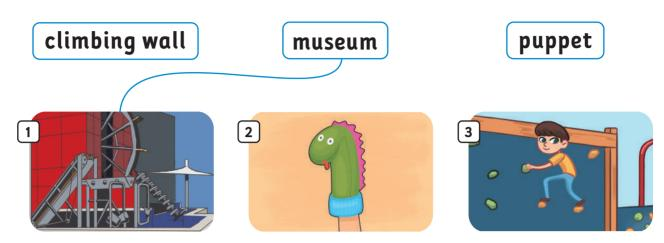


2 Viewing and presenting A Trace. Draw a toy. Write, colour and share.





1 Look and match.



2 After you read Read and circle.



It's a school museum.



It's a toy climbing wall.




It's a puppet slide.

1 Write, draw and colour. Then act out.

bike ball	doll	building set	yoyo
Excuse me. What's	this?		
It's my new			
Can I play with it, ple	ase?		
Yes, of course. play together.	Let's		
G	reat!	My	
Phonics			Lesson 10
1 Listen, trac	e and match.		
2	3	9 (	4
bike	c <u></u> ke	n <u>i</u> n <u>e</u>	g <u>a</u> t <u>e</u>
	е	CI-6	
5	5		8 2 9
kit <i>⊵</i>	fiv <i>e</i>	nl an e	sn∂ke

### **Extra practice**

- Find and colour. Then trace and tick (~).
  - puzzle
  - scooter
  - teddy
  - <u>building set</u>
  - doll
  - <u>swing</u>
  - slide
  - <u>bike</u>



2 Look and trace.

- **1** What is it? It's a kite.
- 2 What is it? It's a plane.

- 3 What is it? It's a oal. 4 What is it? It's a root.

# Where's my pen?

1 👸 Look at Pupil's Book page 16. Read and circle.

1 How many cars can you see? two seven

**2** What colour is the scooter? brown blue

3 How many bikes can you see? one two

2 Look, trace and match.







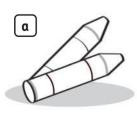


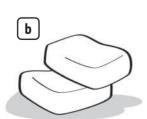


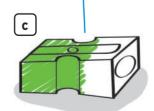





- Read, match and colour.
  - 1 (This is my green pencil sharpener.
- **2** This is my yellow bag.
- **3** These are my blue crayons.
- These are my pink erasers.









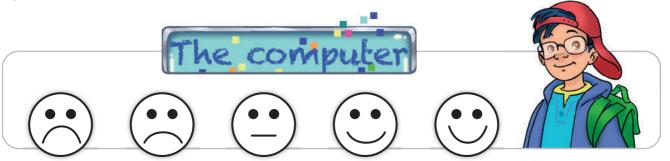
- 1 After you read Remember the story. Read and match.
  - 1 Oh! It's a computer. It's great.
  - These are my books and this is Atomic, my cat.
  - **3** This is my desk. This is my pen and these are my pencils.
  - **4** (Let's tidy up.



2 Values Look and match.



3 Q Look and colour.





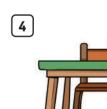
#### Look, number and trace.

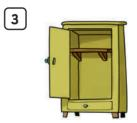


#### Read and circle.

- 1 Where's the ruler? It's on under the chair.
- 2 Where's the computer? It's in on the desk.
- 3 Where's the shelf? It's in under the cupboard.
- 4 Where's the chair? It's under on the table.
- **5** Where's the book? It's in on the shelf.
- 6 Where's the teddy? It's in under the bag.













#### 🚺 Read and tick (🗸).


- **1** This is my pencil case. It's on the desk.
- **2** This is my pencil. It's in my pencil case.
- **3** This is my book. It's on the shelf.
- **4** This is my ruler. It's under the table.



in on under

the chair the desk the bag the cupboard the shelf

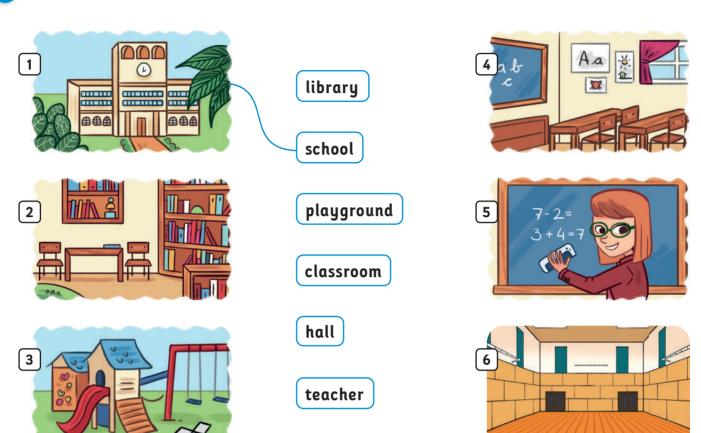
red brown blue yellow green







#### 1 Look and match.



After you read Read and write Yes or No.



1 Is it the hall? No



**3** Is it the classroom? \_\_\_\_

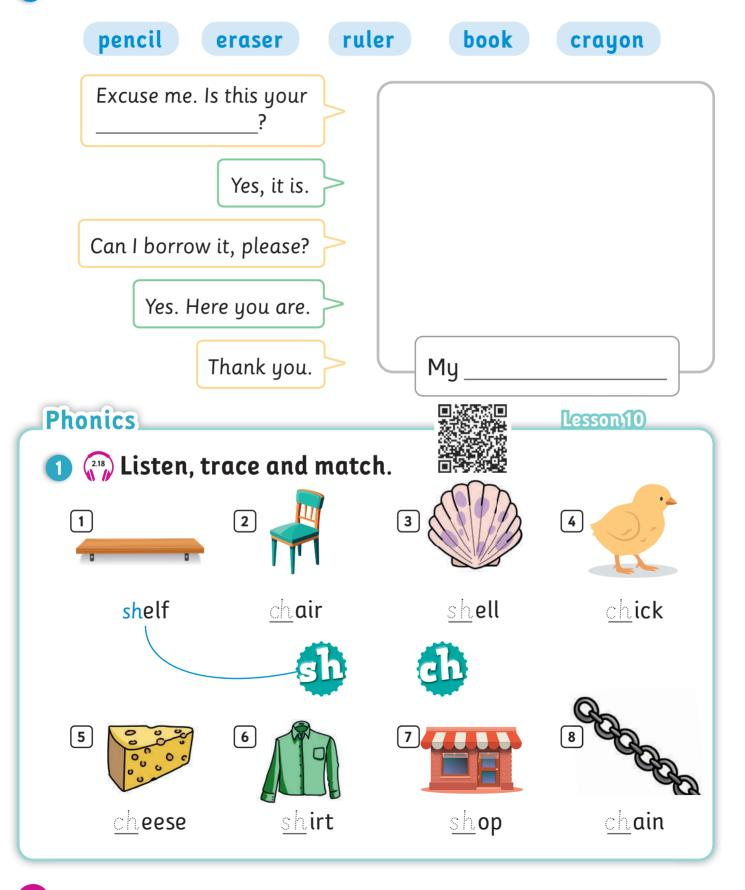


2 Is it the library? \_\_\_\_




**4** Is it the playground?

1 Write, draw and colour. Then act out.





#### Find and colour. Then count.



α	The	se	are
	my	pe	ns.





**b** This is my ruler.





**c** These are my crayons.





d This is my book.



e These are my erasers.





f This is my pencil case.



#### 2 Look at Activity 1. Read and write.

cupboard chair desk table on under in

1 Where's the computer? It's <u>on</u> the <u>table</u>.

2 Where's the bag? It's the .

**3** Where's the pencil case? It's \_\_\_\_\_ the \_\_\_\_\_.

**4** Where's the book? It's \_\_\_\_\_ the \_\_\_\_.



# Move your body!

🕦 👸 Look at Pupil's Book page 24. Read and write.

red bag Four

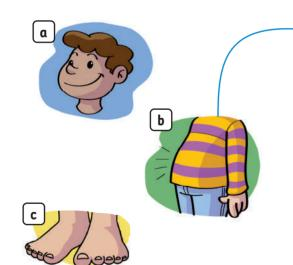
- 1 Where's the ruler?
- **2** What colour is the slide?
- 3 How many bags can you see?

It's in the **bag**.

It's \_\_\_\_\_.

\_\_\_\_\_•

#### 2 Look, trace and match.





- 2 head
- s feet
- 4 <u>toes</u>
- 5 <u>nanas</u>
- 6 <u>face</u>
- 7 <u>arms</u>
- 8 fingers
- 9 <u>legs</u>
- 10 chees







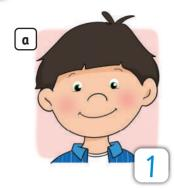






3 (35) Listen and number.











red blue yellow green black white pink purple brown orange

- 1 I've got a <u>blue</u> head and a \_\_\_\_ face.
- 2 I've got a \_\_\_\_\_ tummy,\_\_\_\_ arms and\_\_\_\_ hands.
- **3** I've got \_\_\_\_\_ legs, \_\_\_\_ knees and \_\_\_\_ feet.



I'm an action figure.

My name's \_\_\_\_\_


1 After you read Remember the story. Look and number.



2 Values Look and tick (~) or cross (x).









#### 1 Look, trace and number.




















<u>bend</u>

<u>stamp</u>

#### Look, read and match.

<u>touch</u>





1 touch

your legs

2 stretch

your hands

3



3 move

your feet

4 clap

your toes

**5** stamp

your knees





6 bend

your arms

#### ■ Read and tick ( ) or cross (x).

1 I've got ten fingers.



2 I've got four arms.



3 I've got three legs.



**4** I've got seven toes.





### 

one two ten

head face tummy arms hands fingers legs knees feet toes

- **1** I've got \_\_\_\_\_\_.
- **2** I've got \_\_\_\_\_\_.
- **3** I've got \_\_\_\_\_\_.
- **4** I've got \_\_\_\_\_

My name's \_\_\_\_\_\_.



1 Look and colour.



yellow red purple pink brown blue green black orange white




- 2 After you read Read and write Yes or No.
  - 1 My name's Zeina.
  - 2 I like Teachers' Day at school.
  - **3** Teachers' Day is in May.
  - **4** We sing songs.
  - **5** We clap our hands.
  - 6 I stamp my feet.



1 Write, draw and colour. Then act out.

robot	action figure do	oll cat ted	dy dinosaur			
head tummy face body						
	Look at my picture.					
	It's a/an					
Yes. Look at th	ne It's big.					
Wow! Wh	ıat a cool					
	Thank you.	My drawing				
_Phonics_			Lesson 10			
1 (3.18) List	en, write and mato	:h.				
1	2	3	4			
feet	ms	pk	kns			
	ee	ar				
5	6	7	8			
b	sh k	f m	sh p			

Read and number.



- I've got one face, one hand and two big feet.
- I've got two heads, four arms and three legs.
- I've got one body, three knees and three feet.
- I've got six arms, six hands and two legs.
- Make up an exercise routine for a friend. Draw and act out.

bend stamp clap stretch move touch

1

\_\_\_\_\_ your knees.



2

**2** \_\_\_\_ your legs.

**3** your toes.

3

4

4 \_\_\_\_ your feet.


# Meet my family

1 O Look at Pupil's Book page 32. Read and write.

Two red Sami and Tom

- 1 Where's Polly? With <u>Sami and Tom</u>.
- 2 How many balls can you see?
- **3** What colour is the scooter? It's \_\_\_\_\_
- 2 Look, write and match.

me granny mum dad aunt uncle brother sister cousin grandad



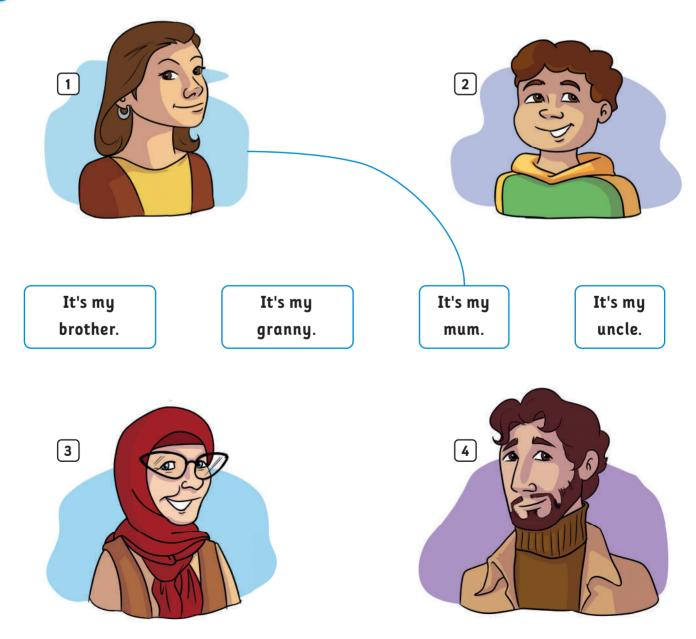


#### 3 🚯 Listen and number.





#### Look and match.



1 After you read Remember the story. Read, write and match.

mum baby cousin dad uncle

1 (It's my <u>baby</u> cousin.

**2** This is my \_\_\_\_\_ and \_\_\_\_

**3** This is my \_\_\_\_\_, Talal.

4 Oh! It's my \_\_\_\_!





2 Values Draw and write.

granny grandad mother father aunt uncle sister brother cousin

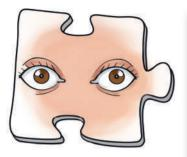
This is me and my

3 🗑 Look and colour.





#### Find, circle and write.

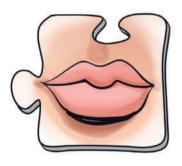


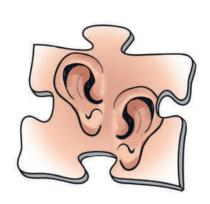
1	eu	es

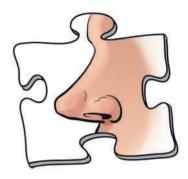
b	С	е	α	r	S	m	l
t	S	b	V	h	α	i	r
n	0	S	е	m	g	h	l
0	m	0	u	t	h	р	r
f	l	g	e	y	е	S	h



5







#### Read and circle.

- 1 This is my sister brother.
- 2 She's got a big small mouth.
- 3 She's got red black hair.
- 4 She's got green blue eyes.





#### Read and tick ( ).

This is my sister, Anna.


She's got black hair.

She's got a big mouth.

She's got blue eyes.

She's got a small nose.

She's got big ears.



#### 

mum dad brother sister grandad granny uncle aunt cousin

Who's this?


It's my \_\_\_\_\_\_.

His Her name's \_\_\_\_\_\_.

He's got She's got hair

and \_\_\_\_\_ eyes.

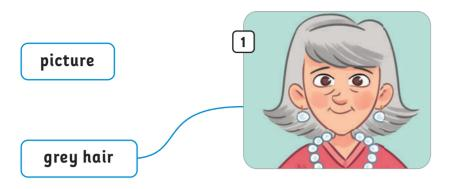
He's got She's got a \_\_\_\_\_ nose.

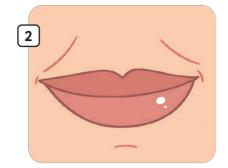






### Read and match.





a happy smile



### After you read Read and circle.

- 1 My name's Nada Polly.
- 2 This is my grandad cousin.
- 3 He's got grey fair hair.



4 He's got a happy brother smile.

### **English** in action

Introducing family and friends

1 Write, draw and colour. Then act out.

granny sister friend mum dad

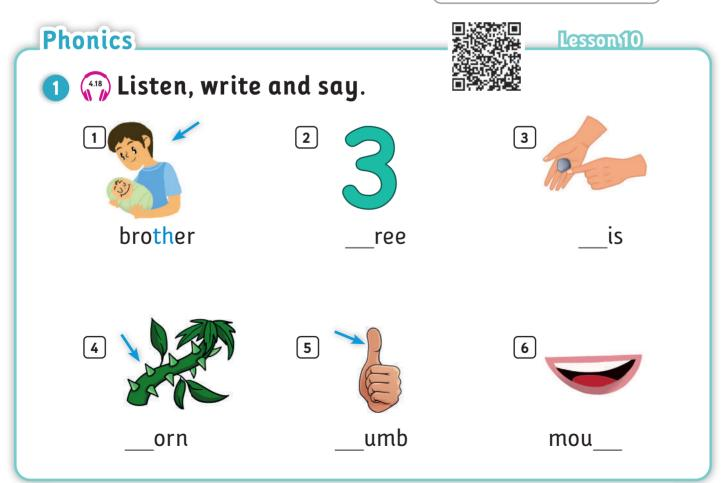
Hi, \_\_\_\_\_. Who's this?

Hi, \_\_\_\_\_. This is my \_\_\_\_.

His Her name's \_\_\_\_.

Hello, \_\_\_\_. Nice to meet you.


Hello, \_\_\_\_\_. Nice to meet you, too.





#### 🕦 Read, colour and draw.

## Who's this?



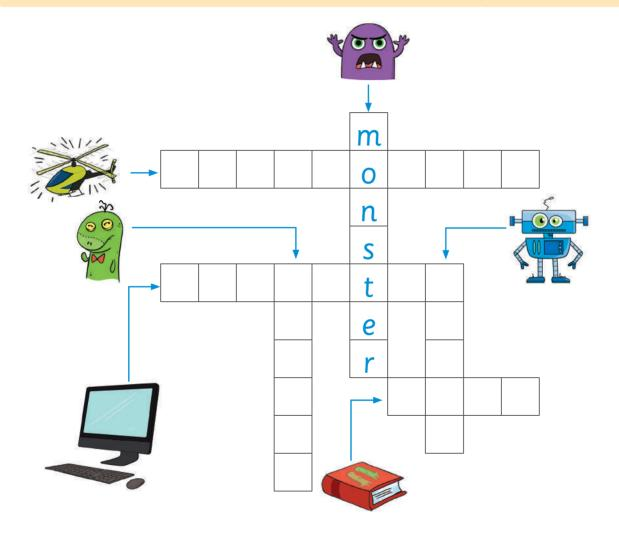
- **1** She's got brown hair and big eyes.
- It's my <u>mum</u>.
- **2** He's got big, blue eyes and a small mouth.
- It's my \_\_\_\_\_\_.
- **3** She's got small, brown eyes and no hair.
- It's my \_\_\_\_\_\_.
- **4** He's got green eyes and a big nose.
- It's my \_\_\_\_\_\_.
- **5** She's got red hair and a small mouth.
- It's my \_\_\_\_\_\_.
- **6** He's got small eyes and a big mouth.
- It's my \_\_\_\_\_\_.



# Language booster 1

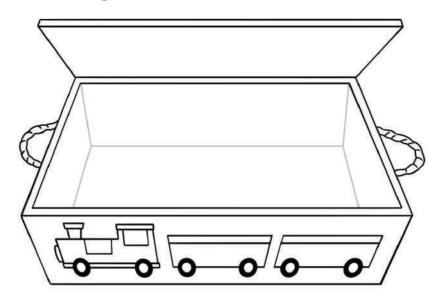
1 Look and write.

book robot puppet helicopter computer monster



- Look at Activity 1. Read and circle.
  - 1 Look at the puppet. Is it funny? Yes, it is. No, it isn't.
  - 2 Look at the monster. Is it funny? Yes, it is. No, it isn't.
  - 3 Look at the helicopter. Is it noisy? Yes, it is. No, it isn't.

Oraw three toys. Then write and circle.



- 1 Look at my \_\_\_\_\_\_. It's funny scary great.
- 2 Look at my \_\_\_\_\_\_. It's cool great fantastic.
- 3 Look at my \_\_\_\_\_\_. It's funny noisy cool.
- Read and order the dialogue.
- My favourite book is The Jungle Book. It's fantastic!
- Jack and the Beanstalk. It's scary. What's yours?
- 1 What's your favourite book?



5 Read and write. Use different books and adjectives.



What's your favourite book?

\_\_\_\_\_. It's\_\_\_\_\_. What's yours?



My favourite book is\_\_\_\_\_\_. It's\_\_\_\_\_\_!

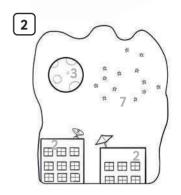
# Independence Day in Jordan

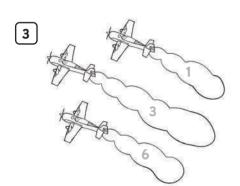
1 Match, trace and colour.



fireworks

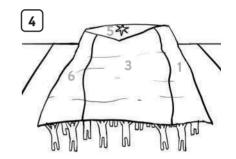
parade






night


<u>decoration</u>



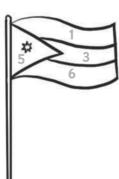


May


<u>celebration</u>







<u>air show</u>







3














black brown white orange red green blue yellow pink purple

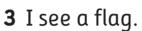
### Read and match.



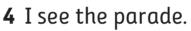
1 I see fireworks.



2 I see the air show.



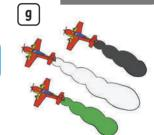








**5** There are celebrations.



6 It's a decoration.





8 It's night.



Viewing and presenting share.



oraw a firework. Then write and



# Searth Day

1 Trace and match.



Find, count and write.

	trees	
The second secon	bottles	
Es D	cans	

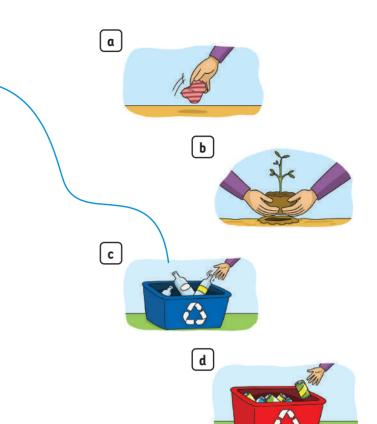


1 I recycle **bottles**.

2 I pick up <u>rubbish</u>.

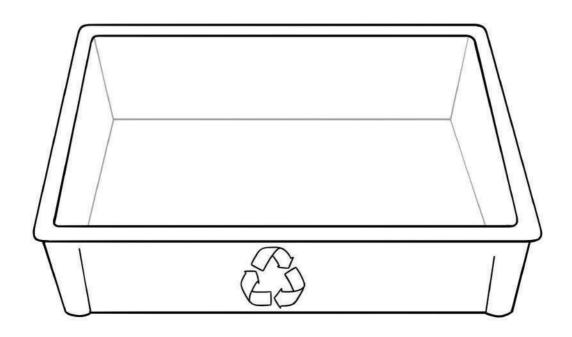
**3** I recycle <u>Cans</u>.

4 I plant a <u>tree</u>.



Viewing and presenting \*\* \*\* What is in your recycle bin? Draw and write. Share.

I like Earth Day. I recycle \_\_\_\_\_\_.



# Kite Festival Day

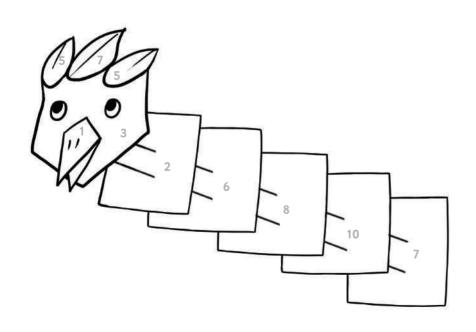


string kite horse teddy sky bird fish tail

- 1 <u>sky</u> 2 \_\_\_\_
- 3 \_\_\_\_\_
- 4 \_\_\_\_\_
- 5 \_\_\_\_\_
- 6 \_\_\_\_\_
- 7 \_\_\_\_\_
- 8 \_\_\_\_\_

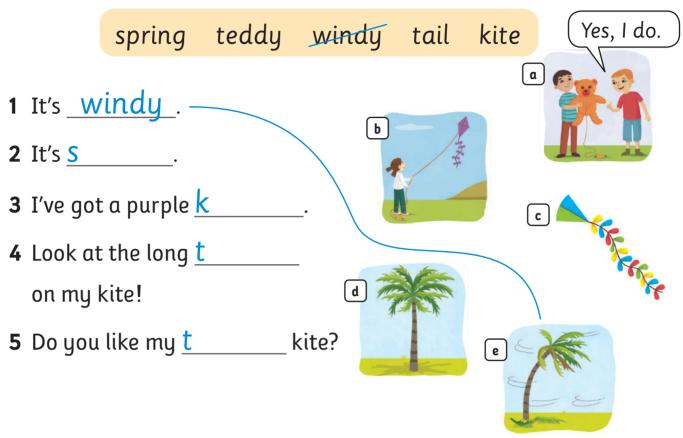


2 Look and colour.



- 1 red
- 2 green
- 3 white
- 4 brown
- 5 blue
- 6 🔵 yellow
- 7 orange
- 8 pink
- 9 black
- 10 purple

Read and write. Then match.



My kite is a \_\_\_\_\_\_.

## Picture dictionary



one



<u> iwo</u>



<u>three</u>



four



five



<u>six</u>



seven



<u>eight</u>



<u>nine</u>



<u>ien</u>



<u>red</u>



<u>yellow</u>



<u>blue</u>



green



<u>black</u>



<u>purple</u>



<u>orange</u>



<u>brown</u>



pink



white



<u>car</u>



plane



<u>puzzle</u>



yoyo



<u>building set</u>



doll



<u>action figure</u>



<u>robot</u>



<u>teddy</u>



<u>dinosaur</u>



slide



<u>bike</u>



scooter



kite



<u>ball</u>



swing

# 2


### Classroomobjects



bag



eraser



<u>book</u>



<u>scissors</u>



pencil case



<u>shelf</u>



pen



<u>computer</u>



pencil



<u>cupboard</u>



<u>crayon</u>



<u>desk</u>



<u>ruler</u>



<u>chair</u>



<u>pencil</u> <u>sharpener</u>



<u>table</u>



<u>head</u>



feet



<u>face</u>



ioes



tummy



<u>move</u>



<u>arms</u>



<u>bend</u>



hands



stretch



<u>fingers</u>



<u>touch</u>



<u>legs</u>



<u>stamp</u>



<u>knees</u>




clap

# 4

### Family and face

fair me hair granny mouth mum cousin eyes aunt brother ears dad nose sister brown uncle red black grandad



# Independence Daylin Jordan, Earth Day and Kite Festival Day



parade horse tree night bird tail recycle
May rubbish plant pick up flag sky
teddy celebration cans air show kite paper
fireworks bottles fish decorations string

XX		
May 2025		
MANAMA	-	
	37	
62.9		

Image Credit(s):

**Alamy Stock Photo:** Marc Tielemans 47, Ink Drop 51 **Getty Images:** Lane Oatey/Blue Jean Images 48

Ministry of Education: 11, 19, 27, 51

Shutterstock.com: AJP 51, AJR photo 50, Akira AB November8 47, Andrew Angelov 50, Andrey Kuzmin 48, Anton Starikov 48, Anutr Yossundara 47, AS photo family 50, BAZA Production 51, Boitano 47, Boris Riaposov 51, boybehindacamera 48, Bricolage 48, Byjeng 42, 43, CeltStudio 51, charles taylor 47, Cindy Minear 48, Daniel Chetroni 51, Den Rozhnovsky 47, Dmytro Vietrov 39, Eddi m 48, encierro 51, ESB Professional 48, Evan Lorne 51, Evgeniy Vasilev 19, ffolas 47, FPWing 45, Fresnel 47, Gelpi 39, 50, Hayati Kayhan 48, HelloRF Zcool 51, lkpro i, 1, ILYA AKINSHIN 47, 51, irin-k 9, Ivanov Oleg 48, Kamenetskiy Konstantin 47, Kidsada Manchinda 47, Krakenimages. com 39, 50, LightSecond 47, Lucie Lang 48, lunamarina 48, Max Topchii 50, Michele Cozzolino 51, milias1987 48, Mr.Teerapong Kunkaeo 48, Nenov Brothers Images 47, Nikolas jkd 50, nito 48, Noah Emad 50, Pamela Uyttendaele 48, PeopleImages.com - Yuri A 50, Petro Perutskyi 48, Pilith 9, Pozdeyev Vitaly 51, Rahhal 50, Rinelle 47, Roland Magnusson 48, SabOlga 9, Sanit Srianan 51, Sergei Kolesnikov 50, Solarseven 51, Sompetch Khanakornpratip 51, Stefano Carnevali 44, Studio KIWI 48, Studio Romantic 35, Uncleraf 50, valiantsin suprunovich 48, VaLiza 48, Vivian Fung 51, Vladyslav Starozhylov 9, 47, Vova Shevchuk 51, wavebreakmedia 19, yevgeniy11 47, Zdenka Darula 50, zhanglianxun 19

Illustrated by Rafa & Nathalie Studio (stories), Javier Monsalvett, Laura Estrada Ferraz, Miguel Calero, Rebeca Rodrigo, Rosanna Crespo, Christos Skaltsas (Hyphen) and Denis Alonso

Cover Image: Rafa & Nathalie Studio